

## ALL INFORMATION TAKEN FROM CRIMETHINC. EX WORKERS' COLLECTIVE

Necessary adaptations were made for a contemporary reader living in Australia. For more information on the topic of security culture or any topic relating to resistance against oppressive forces please visit:

#### CRIMETHINC.COM

Please feel free to copy and distribute this booklet as widely as possible however it is strictly not for financial gain. Pro tip: Use your work copier on the sly!

#### STRICTLY NOT FOR FINANCIAL GAIN

A security culture is a set of customs shared by a community whose members may be targeted by the government, designed to minimise risk.



Having a security culture in place saves everyone the trouble of having to work out safety measures over and over from scratch, can help offset paranoia and panic in stressful situations and it might keep you out of prison. The difference between protocol and culture is that culture becomes unconscious, instinctive, and thus effortless. Once the safest possible behavior has become habitual for everyone in the circles in which you travel, you can spend less time and energy emphasizing the need for it, or suffering the consequences of not having it, or worrying about how much danger you're in, as you'll know you're already doing everything you can to be careful. If you're in the habit of not giving away anything sensitive about yourself, you can collaborate with strangers without having to agonise about whether or not they are informers; if everyone knows what not to talk about over the phone, your enemies can tap the line all they want and it won't get them anywhere.

# The central principle of all security culture, the point that cannot be emphasized enough, is that people should never be privy to any sensitive information they do not need to know.

The greater the number of people who know something that can put individuals or projects at risk—whether that something be the identity of a person who committed an illegal act, the location of a private meeting, or a plan for future activity—the more chance there is of the knowledge getting into the wrong hands. Sharing such information with people who do not need it does them a disservice as well as the ones it puts at risk: it places them in the uncomfortable situation of being able to mess up other people's lives with a single misstep. If they are interrogated, for example, they will have something to hide, rather than being able to honestly claim ignorance.

#### Don't ask, don't tell.


Don't ask others to share confidential information you don't need to know. Don't brag about illegal things you or others have done, or mention things that are going to happen or might happen, or even refer to another person's interest in being involved in such activities. Stay aware whenever you speak; don't let chance allusions drop out thoughtlessly.

### You can say no at any time to anyone about anything.

Don't answer any questions you don't want to—not just with police officers, but also with other activists and even close friends: if there's something you don't feel safe sharing, don't. This also means being comfortable with others not answering questions: if there's a conversation they want to keep to themselves, or they ask you not to be part of a meeting or project, you shouldn't take this personally—it's for everyone's good that they're free to do so. Likewise, don't participate in any projects you don't feel good about, or collaborate with anyone you feel ill at ease with, or ignore your gut feeling in any situation; if something goes wrong and you get into trouble, you don't want to have any regrets. You're responsible for not letting anyone talk you into taking risks.

#### Don't ever turn your friends over to your enemies.

If captured, never, ever give up any information that could endanger anyone else. Some recommend an explicit oath be sworn by all participants in a direct action group: that way, in a worstcase scenario, when pressure might make it hard to distinguish between giving up a few harmless details and totally selling out, everyone will know exactly what commitments they made to each other.



### Don't make it too easy for your enemies to figure out what you're up to.

Don't be too predictable in the methods you employ, or the targets you choose, or the times and places you meet to discuss things. Don't be too visible in the public aspects of the struggle in which you do your most serious direct action: keep your name off mailing lists and out of the media, perhaps avoid association with aboveground organizations and campaigns entirely. If you're involved in really serious clandestine activities with a few comrades, you may want to limit your interactions in public, if not avoid each other altogether. Police can easily get access to the phone numbers dialed from your phone, and will use such lists to establish connections between individuals; the same goes for your email, and really any digital interactions. Especially Facebook.

Don't leave a trail: credit card use, mobile phone calls all leave a record of your motions, purchases, and contacts. Have a cover story, supported by verifiable facts, if you might need one. Be careful about what your trash could reveal about you—dropouts aren't the only ones who go dumpstering! Keep track of every written document and incriminating photocopy—keep them all in one place, so you can't accidentally forget one—and destroy them as soon as you don't need them. The fewer there are in the first place, the better; get used to using your memory. Assume that every use of your computer or phone leaves a trail.

## Don't mention any direct action ideas in public that you might want to try at some point.

Wait to propose an idea until you can gather a group of individuals that you expect will all be interested in trying it. Don't propose your idea until you think the time is right for it to be tried. Invite only those you are pretty certain will want to join in—everyone you invite who doesn't end up participating is a needless security risk, and this can be doubly problematic if it turns out they feel your proposed activity is laughably dumb or morally wrong. Only invite people who can keep secrets—this is critical whether or not they decide to participate.

### Develop a private shorthand for communicating with your comrades in public.

It's important to work out a way to communicate surreptitiously with your trusted friends about security issues and comfort levels while in public situations, such as at a meeting called to discuss possible direct action. Knowing how to gauge each other's feelings without others being able to tell that you are sending messages back and forth will save you the headache of trying to guess each other's thoughts about a situation or individual, and help you avoid acting strangely when you can't take your friend aside in the middle of things to compare notes. By the time you have convened a larger group to propose an action plan, you and your friends should be clear on what each other's intentions, willingness to run risks, levels of commitment, and opinions of others are, to save time and avoid unnecessary ambiguity. If you haven't been part of a direct action planning circle before, you'll be surprised how complicated and convoluted things can get even when everyone does arrive prepared.

### Develop methods to establish the security level of a group or situation.

One quick procedure you can run at the beginning of a larger meeting at which not everyone is acquainted is the "vouched for" game: as each person introduces themselves, all who can vouch for them raise their hands. Only vouch for those you are confident are worthy of your trust. Hopefully, each person is connected to the others by some link in the chain; either way, at least everybody knows how things stand. An activist who understands the importance of good security will not feel insulted in such a situation if there is no one present who can vouch for them and the others ask them to leave.

### Meeting location is an important factor in security.

You don't want a place that can be monitored (no private residences), you don't want a place where you can be observed all together (not the park across from the site of the next day's actions), you don't want a place where you can be seen entering and leaving or that someone could enter unexpectedly—post scouts, lock the door once things get started, watch out for anything suspicious. Small groups can take walks and chat; larger groups can meet in quiet outdoor settings—go hiking or camping, if there's time—or in private rooms in public buildings, such as library study rooms or empty classrooms.



Be aware of the reliability of those around you, especially those with whom you might collaborate in underground activities.



Be conscious of how long you've known people, how far back their involvement in your community and their lives outside of it can be traced, and what others' experiences with them have been. The friends you grew up with, if you still have any of them in your life, may be the best companions for direct action, as you are familiar with their strengths and weaknesses and the ways they handle pressure—and you know for a fact they are who they say they are. Make sure only to trust your safety and the safety of your projects to level-headed folks who share the same priorities and commitments and have nothing to prove. In the long term, strive to build up a community of people with long-standing friendships and experience acting together, with ties to other such communities.

Don't get too distracted worrying about whether people are infiltrators or not; if your security measures are effective, it shouldn't even matter.



Don't waste your energy and make yourself paranoid and unsociable suspecting everybody you meet. If you keep all sensitive information inside the circle of people it concerns, only collaborate with reliable and experienced friends whose history you can verify, and never give away anything about your private activities, agents and police informers will be powerless to gather evidence to use against you. A good security culture should make it practically irrelevant whether these vermin are active in your community or not. The important thing isn't whether or not a person is involved with the police, but whether or not they constitutes a security risk; if they are deemed insecure (double meaning intended), they should never be permitted to end up in a situation in which anyone's safety depends on them.

## Learn and abide by the security expectations of each person you interact with, and respect differences in style.

To collaborate with others, you have to make sure they feel at home with you; even if you're not collaborating with them, you don't want to make them uncomfortable or disregard a danger they understand better than you. When it comes to planning direct action, not abiding by the security culture accepted in a given community can wreck not only your chances to cooperate with others on a project, but the possibility of the project happening at all—for example, if you bring up an idea others were planning to try in a setting they deem insecure, they may be forced to abandon the plan as it may now be associated with them. Ask people to outline for you their specific security needs before you even broach the subject of direct action.

### Let others know exactly what your needs are when it comes to security.

The corollary of abiding by others' expectations is that you must make it easy for others to abide by yours. At the beginning of any relationship in which your private political life may become an issue, emphasise that there are details of your activities that you need to keep to yourself. This can save you a lot of drama in situations that are already stressful enough; the last thing you need on returning from a secret mission gone awry is to end up in a fight with your partner "But if you trusted me, you would tell me about this! How do I know you're not out there sleeping with...!" It's not a matter of trust—sensitive information isn't a reward to be earned or deserved.



#### Look out for other people.




Make explicit to those around you what risks you may pose to them with your presence or with actions you have planned, at least as much as you're able to without violating other precepts of security culture. Let them know to the extent you're able what risks you run yourself: for example, whether you can afford to be arrested (if there are outstanding warrants for you, if you are an undocumented migrant, etc.), what responsibilities you have to keep up with, whether you have any allergies. Don't imperil others with your decisions, especially if you're not able to provide concrete support should they somehow get arrested and charged on account of your behavior. If you help initiate a breakaway march that leaves the permitted zone, try to make sure you keep your body between the police and others who have come along but don't necessarily understand the risks involved; if you escalate a spontaneous parade by engaging in property destruction, make sure others who were unprepared for this are not still standing around in confusion when the police show up. Whatever risky projects you undertake, make sure you're prepared to go about them intelligently, so no one else will have to run unexpected risks to help you out when you make mistakes.

Security culture is a form of etiquette, a way to avoid needless misunderstandings and potentially disastrous conflicts.




Security concerns should never be an excuse for making others feel left out or inferior—though it can take some finesse to avoid that!—just as no one should feel they have a "right" to be in on anything others prefer to keep to themselves. Those who violate the security culture of their communities should not be rebuked too harshly the first time—this isn't a question of being hip enough to activist decorum to join the in-group, but of establishing group expectations and gently helping people understand their importance; besides, people are least able to absorb constructive criticism when they're put on the defensive. Nevertheless, such people should always be told immediately how they're putting others at risk, and what the consequences will be should they continue to do sow. Those who can't grasp this must be tactfully but effectively shut out of all sensitive situations.

Security culture is not paranoia institutionalised, but a way to avoid unhealthy paranoia by minimising risks ahead of time.



It is counterproductive to spend more energy worrying about how much surveillance you are under than is useful for decreasing the danger it poses, just as it is debilitating to be constantly second-guessing your precautions and doubting the authenticity of potential comrades. A good security culture should make everyone feel more relaxed and confident, not less. At the same time, it's equally unproductive to accuse those who adhere to security measures stricter than yours of being paranoid—remember, our enemies are out to get us.



If your foes can't learn your secrets, they will settle for turning you against each other. Undercover agents can spread rumors or throw around accusations to create dissension, mistrust, and resentment inside of or between groups. They may falsify letters or take similar steps to frame activists. The mainstream media can participate in this by reporting that there is an informant in a group when there is not one, or misrepresenting the politics or history of an individual or group in order to alienate potential allies, or emphasizing over and over that there is a conflict between two branches of a movement until they really do mistrust one another. Again, a shrewd security culture that fosters an appropriately high level of trust and confidence should make such provocations nearly impossible on the personal level; when it comes to relations between proponents of different tactics and organisations of different stripes, remember the importance of solidarity and diversity of tactics, and trust that others do, too, even if media accounts suggest otherwise. Don't accept rumors or reports as fact: go to the source for confirmation every time, and be diplomatic about it.

#### Don't be intimidated by bluffing.

Police attention and surveillance is not necessarily an indication that they know anything specific about your plans or activities: often it indicates that they do not and are trying to frighten you out of continuing with them. Develop an instinct with which to sense when your cover has actually been blown and when your enemies are just trying to distress you into doing their work for them.

## Always be prepared for the possibility that you are under observation, but don't mistake attracting surveillance for being effective.

Even if everything you are doing is perfectly legal, you may still receive attention and harassment from corporations, businesses or security if they feel you pose an inconvenience to their masters. In some regards, this can be for the best; the more they have to monitor, the more thinly spread their energies are, and the harder it is for them to pinpoint and neutralise subversives. At the same time, don't get caught up in the excitement of being under surveillance and begin to assume that the more the authorities pay attention to you, the more dangerous to them you must be—they're not that smart. They tend to be preoccupied with the resistance organisations whose approaches most resemble their own; take advantage of this. The best tactics are the ones that reach people, make points, and exert leverage while not showing up on the radar of the powers that be, at least not until it is too late. Ideally, your activities should be well known to everyone except the authorities.

#### Security culture involves a code of silence, but it is not a code of voicelessness.

The stories of our daring exploits in the struggle against capitalism must be told somehow, so everyone will know resistance is a real possibility put into action by real people; open incitements to insurrection must be made, so would-be revolutionaries can find each other and the revolutionary sentiments buried in the hearts of the masses find their way to the surface. A good security culture should preserve as much secrecy as is necessary for individuals to be safe in their underground activities, while still providing visibility for radical perspectives. Most of the security tradition in the activist milieu today is derived from the past thirty years of animal rights and earth liberation activities; as such, it's perfectly suited for the needs of small groups carrying out isolated illegal acts, but isn't always appropriate for more aboveground campaigns aimed at encouraging generalized insubordination. In some cases it can make sense to break the law openly, in order to provoke the participation of a large mass that can then provide safety in numbers.

### Balance the need to escape detection by your enemies against the need to be accessible to potential friends.

The truth is that if we're effective in making change, it is very likely that eventually we will be caught, and if no one else understands what we're doing and what we want, they'll be able to liquidate us with impunity. Only the power of an informed and sympathetic (and hopefully similarly equipped) public can help us then. There should always be entryways into communities in which direct action is practiced, so more and more people can join in. Those doing really serious stuff should keep it to themselves, of course, but every community should also have a person or two who vocally advocates and educates about direct action, and who can discreetly help trustworthy novices link up with others getting started.

## When you're planning an action, begin by establishing the security level appropriate to it, and act accordingly from there on.

Learning to gauge the risks posed by an activity or situation and how to deal with them appropriately is not just a crucial part of staying out of jail; it also helps to know what you're not worried about, so you don't waste energy on unwarranted, cumbersome security measures. Keep in mind that a given action may have different aspects that demand different degrees of security; make sure to keep these distinct. Here's an example of a possible rating system for security levels:

- 1. Only those who are directly involved in the action know of its existence.
- 2. Trusted support persons also know about the action, but everyone in the group decides together who these will be.
- 3. It is acceptable for the group to invite people to participate who might choose not to—that is, some outside the group may know about the action, but are still expected to keep it a secret.
- 4. The group does not set a strict list of who is invited; participants are free to invite others and encourage them to do the same, while emphasizing that knowledge of the action is to be kept within the circles of those who can be trusted with secrets.
- 5. "Rumors" of the action can be spread far and wide through the community, but the identities of those at the center of the organising are to be kept a secret.
- 6. The action is announced openly, but with at least some degree of discretion, so as not to tip off the sleepier of the authorities.
- 7. The action is totally announced and aboveground in all ways.

To give examples, security level #1 would be appropriate for a group planning to firebomb an SUV dealership, while level #2 would be acceptable for those planning more minor acts of property destruction, such as spraypainting. Level #3 or #4 would be appropriate for calling a spokescouncil preceding a black bloc at a large demonstration or for a group planning to do a newspaper wrap, depending on the ratio of risk versus need for numbers. Level #5 would be perfect for a project such as initiating a surprise unpermitted march: for example, everyone hears in advance that the Ani DiFranco performance is going to end in a "spontaneous" antiwar march, so people can prepare accordingly, but as no one knows whose idea it is, no one can be targeted as an organizer. Level #6 would be appropriate for announcing a Critical Mass bicycle ride: fliers are wrapped around the handlebars of every civilian bicycle, but no announcements are sent to the papers, so the cops won't be there at the beginning while the mass is still vulnerable. Level #7 is appropriate for a permitted antiwar march or independent media video screening.

It also makes sense to choose the means of communication you will use according to the level of security demanded. Here's an example of different levels of communications security, corresponding to the system just outlined above:

- 1. No communication about the action except in person, outside the homes of those involved, in surveillance-free environments (e.g. the group goes camping to discuss plans); no discussion of the action except when it is absolutely necessary.
- 2. Outside group meetings, involved individuals are free to discuss the action in surveillance-free spaces.
- 3. Discussions are permitted in homes definitely not under surveillance.
- 4. Communication by encrypted email or on neutral telephone lines is acceptable.
- 5. People can speak about the action over telephones, email, etc. provided they're careful not to give away certain details—who, what, when, where.
- 6. Telephones, email, etc. are all fair game; email listservs, fliering in public spaces, announcements to newspapers, etc. may or may not be acceptable, on a case-by-case basis.
- 7. Communication and proclamation by every possible medium are encouraged.

If you keep hazardous information out of circulation and you follow suitable security measures in every project you undertake, you'll be well on your way to fulfilling the first duty of the revolutionary: not getting caught.

All the best in your adventures and misadventures.

ADAPTATIONS, LAYOUT AND ILLUSTRATIONS BY

#### PATRICKDUTHIE.COM